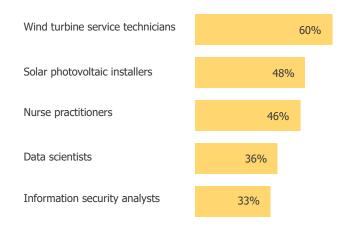
BLS Occupational Statistics and Employment Projections

Highest paying, 2023



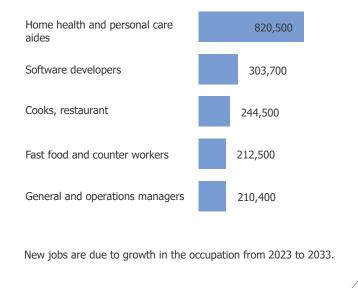
*This wage is a combination of all physicians and surgeons. Note: In May 2023, the median annual wage for all workers was \$48,060.

Fastest growing, projected 2023–33

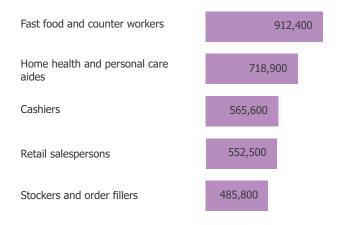


The projected percent change in employment from 2023 to 2033. The average growth rate for all occupations is 4 percent.

Most new jobs, projected 2023–33



Most openings, projected 2023–33



Openings are due to growth in the occupation and the need to replace workers in existing jobs who transfer to different occupations or exit the labor force, such as to retire.

