

Architecture and engineering workers

This occupational group includes architects, surveyors, cartographers, photogrammetrists, engineers, drafters, engineering technicians, electro-mechanical technicians, and mapping technicians.

Cognitive and mental requirements

The qualifications that workers need to use judgement, make decisions, interact with others, and adapt to changes in jobs.

In 2024, more than basic people skills were required for 95.0 percent of architecture and engineering workers, and basic people skills were required for 5.0 percent.

Table 1. Percentage of architecture and engineering workers with cognitive and mental requirements, 2024

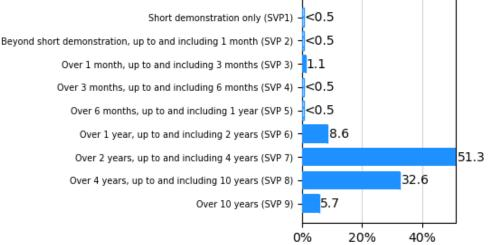
Requirement	Yes	No
Adaptability: Work schedule variability	25.5	74.5
Pace: Pause control	97.2	2.8
Telework	46.9	53.1
Work review: Presence of supervisor	39.7	60.3
Work review: Supervising others	16.4	83.6
Working around crowds	<0.5	>99.5
Source: U.S. Bureau of Labor Statistics, Occupational Requirements Survey		

Education, training, and experience requirements

The minimum level of formal education required, credentials necessary, onthe-job training, and prior work experience necessary for average performance in jobs.

In 2024, credentials were required for 40.4 percent of architecture and engineering workers. Prior work experience was required for 56.6 percent and on-the-job training was required for 79.2 percent.

Chart 1. Percentage of architecture and engineering workers by specific vocational preparation (SVP) level, 2024



Note: Striped bars represent range estimates where precise value is unpublished. Source: U.S. Bureau of Labor Statistics, Occupational Requirements Survey

A bachelor's degree was required for 66.9 percent of architecture and engineering workers.



U.S. BUREAU OF LABOR STATISTICS • bls.gov | 9 @BLS_gov

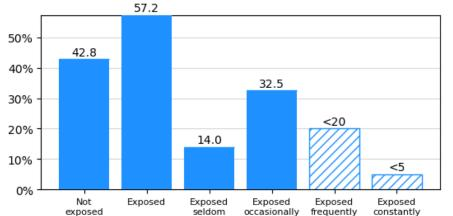


Chart 2. Percentage of architecture and engineering workers with outdoor exposure and duration, 2024

Note: Striped bars represent range estimates where precise value is unpublished. Source: U.S. Bureau of Labor Statistics, Occupational Requirements Survey

Environmental conditions

The various tangible or concrete hazards or difficulties that are in the vicinity of where jobs' critical tasks are performed.

In 2024, greater than 99.5 percent of architecture and engineering workers were not exposed to extreme cold, and 99.4 percent were not exposed to extreme heat. Wetness was not present for 91.6 percent, greater than 99.5 percent were not exposed to heavy vibrations, and 42.8 percent were not exposed to the outdoors.

Physical demands

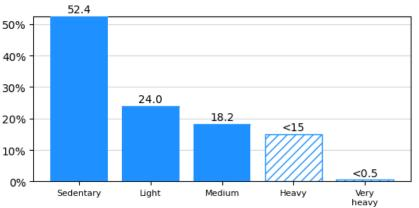
Refer to the physical activities required to perform tasks in jobs. The presence and, in some cases, duration of these activities are published.

In 2024, reaching at or below the shoulder was required for 60.4 percent of architecture and engineering workers and was not required for 39.6 percent.

Performing work in low postures was required for 49.2 percent of architecture and engineering workers and was not required for 50.8 percent.

The choice to sit or stand when performing critical tasks was available to 71.0 percent of

Chart 3. Percentage of architecture and engineering workers by strength level requirements, 2024



Note: Striped bars represent range estimates where precise value is unpublished. Source: U.S. Bureau of Labor Statistics, Occupational Requirements Survey

architecture and engineering workers. On average, workers spent 65.3 percent of the workday sitting and 34.7 percent of the workday standing.

Table 2. Percentage of architecture and engineering workers with physical demands, 2024

Requirement	Yes	No
Choice of sitting or standing	71.0	29.0
Climbing structure-related ramps or stairs	18.8	81.2
Driving	50.2	49.8
Source: U.S. Bureau of Labor Statistics, Occupational Requirements Survey		

