

Protective service workers

This occupational group includes workers engaged in firefighting and fire prevention, law enforcement, and animal control, as well as private detectives and investigators, security guards, lifeguards, transportation security screeners, and crossing guards.

Cognitive and mental requirements

The qualifications that workers need to use judgement, make decisions, interact with others, and adapt to changes in jobs.

In 2024, more than basic people skills were required for 71.2 percent of protective service workers, and basic people skills

were required for 28.8 percent.

Table 1. Percentage of protective service workers with cognitive and mental requirements, 2024

rable in creating or protestate berries transcar transcar and mental requirements, including			
Requirement	Yes	No	
Adaptability: Work schedule variability	58.7	41.3	
Pace: Pause control	11.8	88.2	
Telework	0.7	99.3	
Work review: Presence of supervisor	21.5	78.5	
Work review: Supervising others	13.5	86.5	
Working around crowds	32.9	67.1	
Source: U.S. Bureau of Labor Statistics, Occupational Requirements Survey			

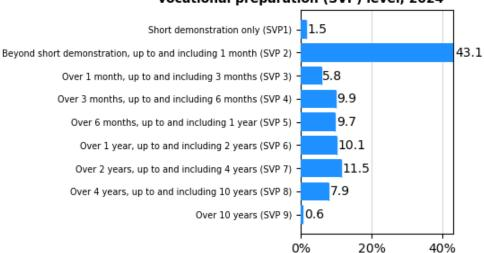
Education, training, and experience requirements

The minimum level of formal education required, credentials necessary, on-the-job training, and prior work experience necessary for average performance in jobs.

In 2024, credentials were required for 83.3 percent of protective service workers. Prior work experience was required for 27.3 percent and on-the-job training was required for 78.8 percent.

A high school diploma was

Chart 1. Percentage of protective service workers by specific vocational preparation (SVP) level, 2024

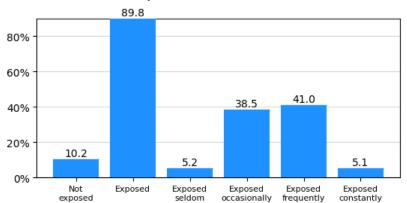


Source: U.S. Bureau of Labor Statistics, Occupational Requirements Survey

required for 74.4 percent of protective service workers.



Chart 2. Percentage of protective service workers with outdoor exposure and duration, 2024



Source: U.S. Bureau of Labor Statistics, Occupational Requirements Survey

Environmental conditions

The various tangible or concrete hazards or difficulties that are in the vicinity of where jobs' critical tasks are performed.

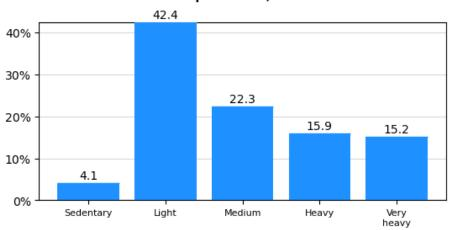
In 2024, 97.9 percent of protective service workers were not exposed to extreme cold, and 88.0 percent were not exposed to extreme heat. Wetness was not present for 75.7 percent, 97.7 percent were not exposed to heavy vibrations, and 10.2 percent were not exposed to the outdoors.

Physical demands

Refer to the physical activities required to perform tasks in jobs. The presence and, in some cases, duration of these activities are published.

In 2024, reaching at or below the shoulder was required for 70.6 percent of protective service workers and was not required for 29.4 percent. For 12.0 percent of workers, reaching at or below the shoulder was seldom performed, for 52.3 percent reaching at or below the shoulder occurred occasionally, 6.3 percent frequently, and for less than

Chart 3. Percentage of protective service workers by strength level requirements, 2024



Source: U.S. Bureau of Labor Statistics, Occupational Requirements Survey

0.5 percent reaching at or below the shoulder occurred constantly.

Performing work in low postures was required for 67.2 percent of protective service workers and was not required for 32.8 percent.

The choice to sit or stand when performing critical tasks was available to 4.0 percent of protective service workers. On average, workers spent 42.2 percent of the workday sitting and 57.8 percent of the workday standing.

Table 2. Percentage of protective service workers with physical demands, 2024

Requirement	Yes	No
Choice of sitting or standing	4.0	96.0
Climbing structure-related ramps or stairs	65.3	34.7
Driving	67.7	32.3
Source: U.S. Bureau of Labor Statistics, Occupational Requirements Survey		