

Transportation and material moving workers

This occupational group includes airline pilots, flight attendants, bus drivers, taxi drivers, chauffeurs, locomotive engineers, railroad conducts, ship engineers, parking lot attendants, crane operators, recyclable material collectors, mine shuttle car operators, and ship loaders.

Cognitive and mental requirements

The qualifications that workers need to use judgement, make decisions, interact with others, and adapt to changes in jobs.

In 2024, more than basic people skills were required for 15.8 percent of transportation and material moving workers, and basic people skills

were required for 84.2 percent.

Table 1. Percentage of transportation and material moving workers with cognitive and mental requirements, 2024

| Requirement | Yes | No |
|---|------|-------|
| Adaptability: Work schedule variability | 65.7 | 34.3 |
| Pace: Pause control | 35.7 | 64.3 |
| Telework | <0.5 | >99.5 |
| Work review: Presence of supervisor | 58.2 | 41.8 |
| Work review: Supervising others | 3.9 | 96.1 |
| Working around crowds | <5 | >95 |
| Source: U.S. Bureau of Labor Statistics, Occupational Requirements Survey | | |

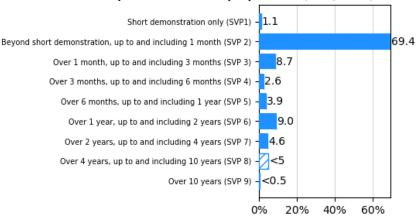
Education, training, and experience requirements

The minimum level of formal education required, credentials necessary, on-the-job training, and prior work experience necessary for average performance in jobs.

In 2024, credentials were required for 51.7 percent of transportation and material moving workers. Prior work experience was required for 19.5 percent and on-the-job training was required for 94.9 percent.

No minimum education was required for 65.1 percent of

Chart 1. Percentage of transportation and material moving workers by specific vocational preparation (SVP) level, 2024

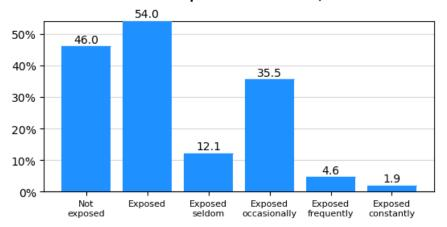


Note: Striped bars represent range estimates where precise value is unpublished. Source: U.S. Bureau of Labor Statistics, Occupational Requirements Survey

transportation and material moving workers and a high school diploma was required for 34.6 percent.



Chart 2. Percentage of transportation and material moving workers with outdoor exposure and duration, 2024



Source: U.S. Bureau of Labor Statistics, Occupational Requirements Survey

Environmental conditions

The various tangible or concrete hazards or difficulties that are in the vicinity of where jobs' critical tasks are performed.

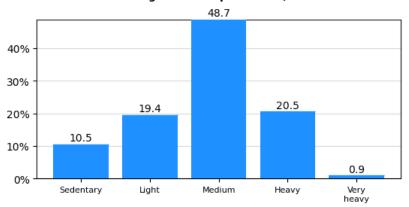
In 2024, 94.6 percent of transportation and material moving workers were not exposed to extreme cold, and 99.3 percent were not exposed to extreme heat. Wetness was not present for 83. 9 percent, greater than 99.5 percent were not exposed to heavy vibrations, and 46.0 percent were not exposed to the outdoors.

Physical demands

Refer to the physical activities required to perform tasks in jobs. The presence and, in some cases, duration of these activities are published.

In 2024, reaching at or below the shoulder was required for 94.3 percent of transportation and material moving workers and was not required for 5.7 percent. For 9.9 percent of workers, reaching at or below the shoulder was seldom performed, for 60.5 percent reaching at or below the shoulder occurred occasionally, 21.5 percent frequently, and for 2.4 percent reaching at or below the shoulder occurred constantly.

Chart 3. Percentage of transportation and material moving workers by strength level requirements, 2024



Source: U.S. Bureau of Labor Statistics, Occupational Requirements Survey

Performing work in low postures was required for 86.5 percent of transportation and material moving workers and was not required for 13.5 percent.

The choice to sit or stand when performing critical tasks was available to 5.1 percent of transportation and material moving workers. On average, workers spent 33.4 percent of the workday sitting and 66.6 percent of the workday standing.

Table 2. Percentage of transportation and material moving workers with physical demands, 2024

| rubic 211 creentage of cransportation and material moving workers with physical acmands, 2027 | | | |
|---|------|------|--|
| Requirement | Yes | No | |
| Choice of sitting or standing | 5.1 | 94.9 | |
| Climbing structure-related ramps or stairs | 29.4 | 70.6 | |
| Driving | 59.9 | 40.1 | |
| Source: U.S. Bureau of Labor Statistics, Occupational Requirements Survey | | | |