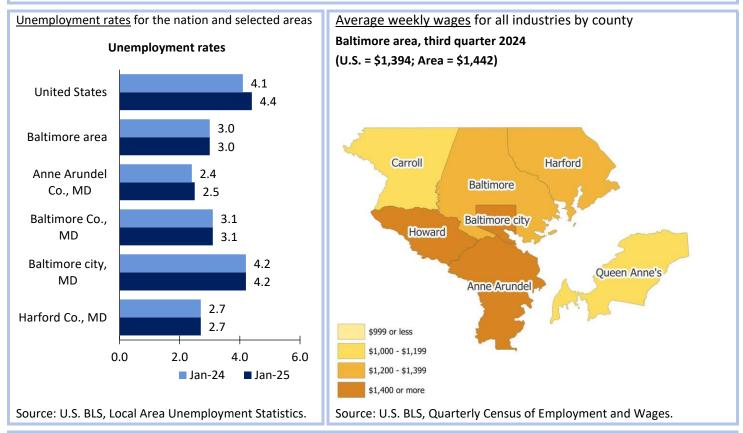
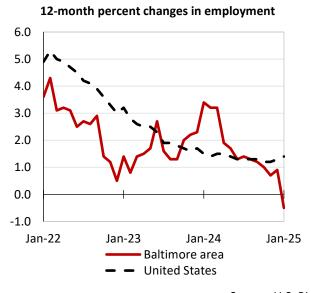
## Baltimore, MD, Area Economic Summary

## Updated March 24, 2025

This summary presents a sampling of economic information for the area; supplemental data are provided for regions and the nation. Subjects include **unemployment, employment, wages, prices, spending,** and **benefits**. All data are not seasonally adjusted and some may be subject to revision. Area definitions may differ by subject. For more area summaries and geographic definitions, see <a href="https://www.bls.gov/regions/economic-summaries.htm">https://www.bls.gov/regions/economic-summaries.htm</a>.



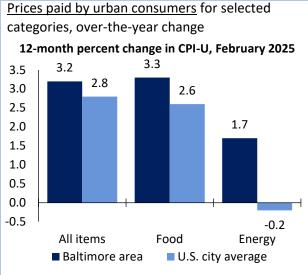
## Employment on nonfarm payrolls and employment by major industry sector, over-the-year changes

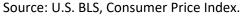


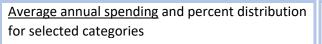
Baltimore area employment (number in thousands)	Jan. 2025	Change from Jan. 2024 to Jan. 2025	
		Number	Percent
Total nonfarm	1,433.0	-7.8	-0.5
Mining, logging, and construction	75.7	-3.5	-4.4
Manufacturing	57.5	-0.6	-1.0
Trade, transportation, and utilities	252.3	-3.4	-1.3
Information	15.6	-0.9	-5.5
Financial activities	77.9	-0.3	-0.4
Professional and business services	251.6	-4.6	-1.8
Education and health services	290.3	8.5	3.0
Leisure and hospitality	120.9	-3.1	-2.5
Other services	55.3	-1.3	-2.3
Government	235.9	1.4	0.6

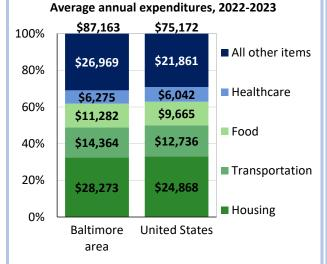
Source: U.S. BLS, Current Employment Statistics.











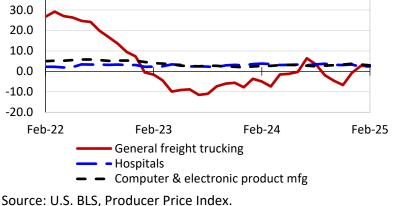


Employer costs per hour worked for wages and selected



Source: U.S. BLS, Employer Costs for Employee Compensation.

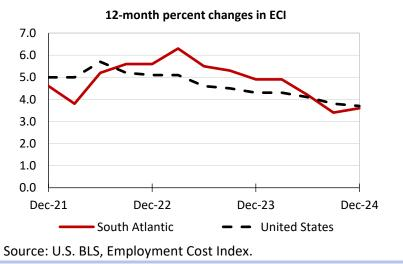
Selling prices received by producers for selected industries nationwide, over-the-year change **12-month percent changes in PPI** 40.0 30.0



Average hourly wages for selected occupations, May 2023

Occupation	Baltimore area	United States	
All occupations	\$34.84	\$31.48	
Lawyers	80.07	84.84	
Management analysts	55.74	55.54	
Accountants and auditors	43.88	43.65	
Electricians	32.28	32.60	
Billing and posting clerks	23.47	22.66	
Retail salespersons	17.04	17.64	
Source: U.S. BLS, Occupational Employment and Wage Statistics			

## Changes in wages and salaries over-the-year



Mid-Atlantic Information Office • BLSinfoPhiladelphia@bls.gov • https://www.bls.gov/regions/mid-atlantic • 215-597-3282

