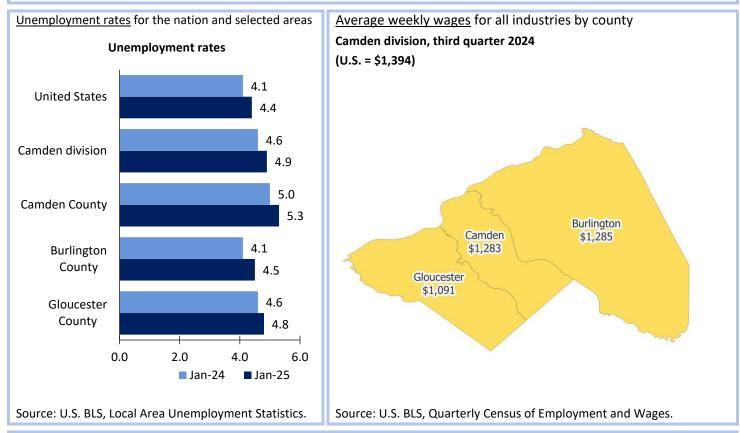
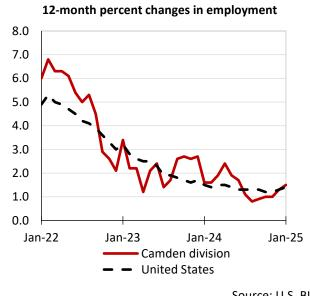
Camden, NJ, Division Economic Summary

Updated March 24, 2025

This summary presents a sampling of economic information for the area; supplemental data are provided for regions and the nation. Subjects include **unemployment, employment, wages, prices, spending,** and **benefits**. All data are not seasonally adjusted and some may be subject to revision. Area definitions may differ by subject. For more area summaries and geographic definitions, see https://www.bls.gov/regions/economic-summaries.htm.



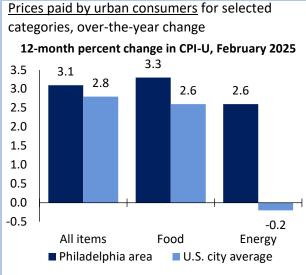
Employment on nonfarm payrolls and employment by major industry sector, over-the-year changes

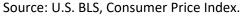


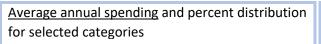
Camden division employment (number in thousands)	Jan. 2025	Change from Jan. 2024 to Jan. 2025	
		Number	Percent
Total nonfarm	578.7	8.3	1.5
Mining, logging, and construction	21.4	0.0	0.0
Manufacturing	40.1	-0.2	-0.5
Trade, transportation, and utilities	138.0	-0.3	-0.2
Information	5.7	-0.7	-10.9
Financial activities	29.8	0.8	2.8
Professional and business services	82.2	2.8	3.5
Education and health services	114.0	5.6	5.2
Leisure and hospitality	48.2	-1.3	-2.6
Other services	21.1	0.3	1.4
Government	78.2	1.3	1.7

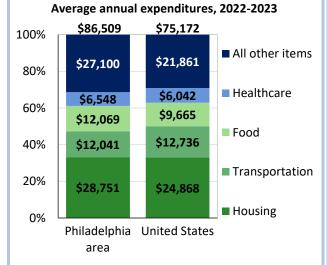
Source: U.S. BLS, Current Employment Statistics.











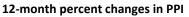


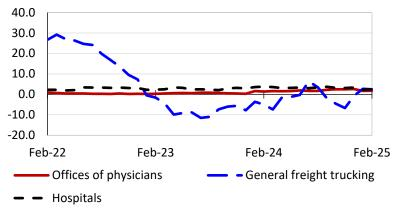
Employer costs per hour worked for wages and selected



Source: U.S. BLS, Employer Costs for Employee Compensation.

Selling prices received by producers for selected industries nationwide, over-the-year change



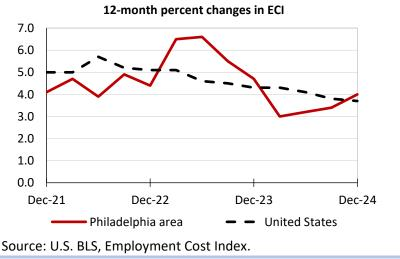


Source: U.S. BLS, Producer Price Index.

Average hourly wages for selected occupations, May 2023

Occupation	Philadelphia area	United States	
All occupations	\$32.64	\$31.48	
Lawyers	83.46	84.84	
Registered nurses	45.60	45.42	
Accountants and auditors	45.05	43.65	
Customer service representatives	22.70	20.92	
Nursing assistants	19.83	19.04	
Fast food and counter workers	14.32	14.48	
Source: U.S. BLS, Occupational Employment and Wage Statistics			

Changes in wages and salaries over-the-year



Mid-Atlantic Information Office • BLSinfoPhiladelphia@bls.gov • https://www.bls.gov/regions/mid-atlantic • 215-597-3282

