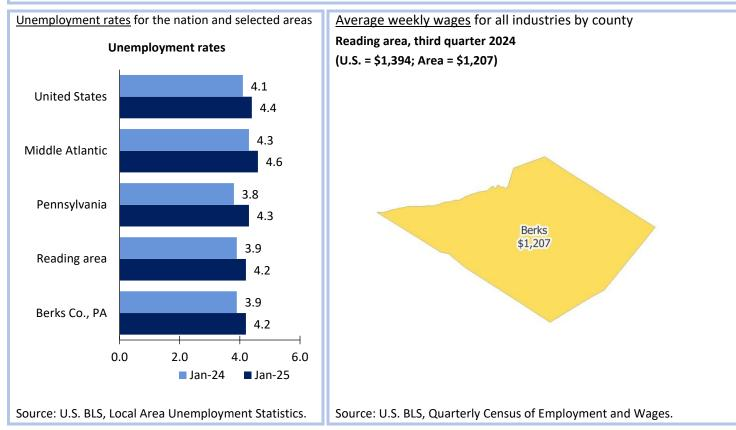
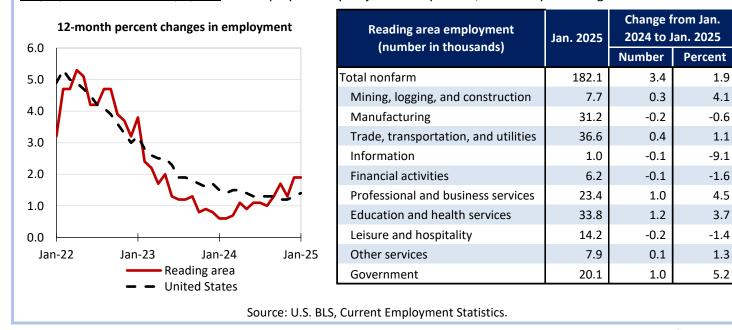
Reading, PA, Area Economic Summary

Updated March 24, 2025

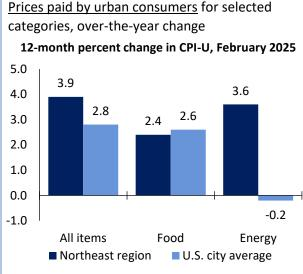
This summary presents a sampling of economic information for the area; supplemental data are provided for regions and the nation. Subjects include **unemployment, employment, wages, prices, spending,** and **benefits**. All data are not seasonally adjusted and some may be subject to revision. Area definitions may differ by subject. For more area summaries and geographic definitions, see https://www.bls.gov/regions/economic-summaries.htm.

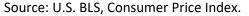


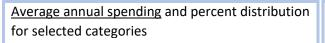
Employment on nonfarm payrolls and employment by major industry sector, over-the-year changes

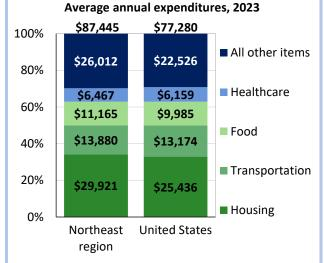


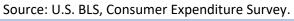


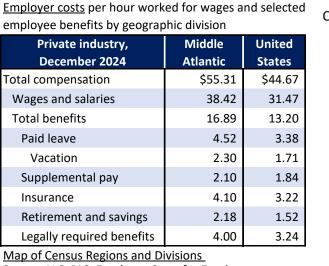






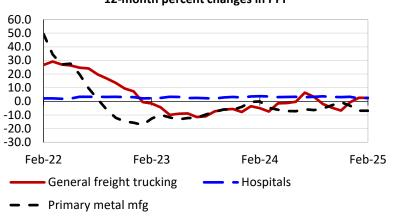






Source: U.S. BLS, Employer Costs for Employee Compensation.

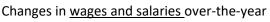
Selling prices received by producers for selected industries nationwide, over-the-year change 12-month percent changes in PPI

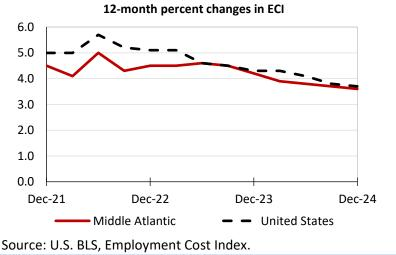


Source: U.S. BLS, Producer Price Index.

Average hourly wages for selected occupations, May 2023

Occupation	Reading area	United States
All occupations	\$27.61	\$31.48
Registered nurses	43.79	45.42
Accountants and auditors	39.77	43.65
Electricians	34.97	32.60
Carpenters	27.38	29.31
Customer service representatives	20.62	20.92
Tellers	18.81	18.68
Source: U.S. BLS, Occupational Employment and Wage Statistics		





Mid-Atlantic Information Office • BLSinfoPhiladelphia@bls.gov • https://www.bls.gov/regions/mid-atlantic • 215-597-3282

