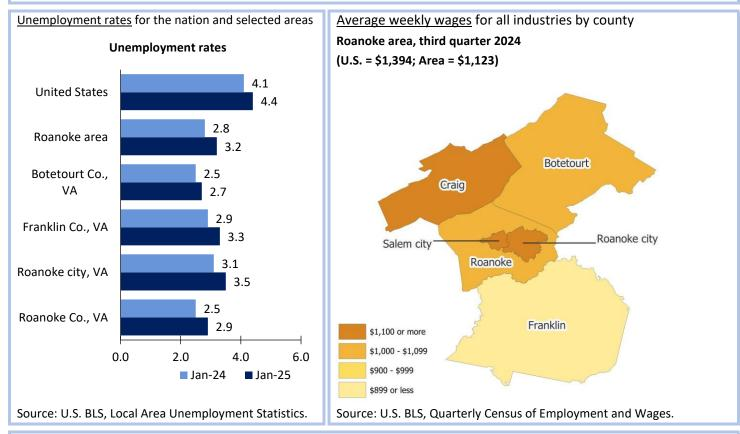
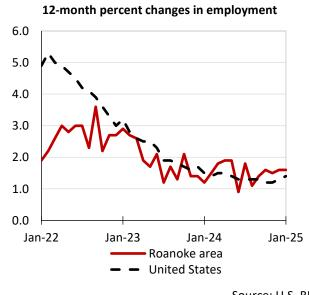
Roanoke, VA, Area Economic Summary

Updated March 24, 2025

This summary presents a sampling of economic information for the area; supplemental data are provided for regions and the nation. Subjects include **unemployment, employment, wages, prices, spending,** and **benefits**. All data are not seasonally adjusted and some may be subject to revision. Area definitions may differ by subject. For more area summaries and geographic definitions, see https://www.bls.gov/regions/economic-summaries.htm.



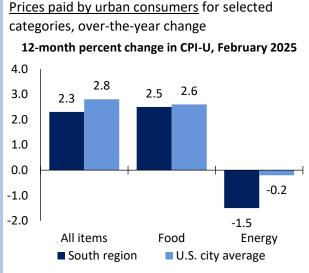
Employment on nonfarm payrolls and employment by major industry sector, over-the-year changes

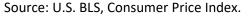


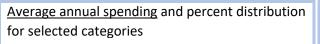
Roanoke area employment (number in thousands)	I Jan. 2025	Change from Jan. 2024 to Jan. 2025	
		Number	Percent
Total nonfarm	166.8	2.7	1.6
Mining, logging, and construction	9.8	0.5	5.4
Manufacturing	17.3	0.3	1.8
Trade, transportation, and utilities	31.0	-0.8	-2.5
Information	1.1	0.0	0.0
Financial activities	7.4	-0.1	-1.3
Professional and business services	21.5	0.1	0.5
Education and health services	31.0	1.4	4.7
Leisure and hospitality	14.9	0.3	2.1
Other services	7.1	0.1	1.4
Government	25.7	0.9	3.6

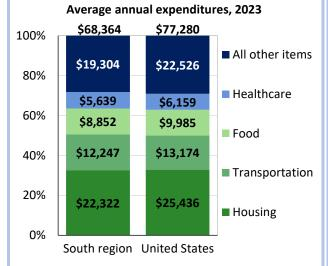
Source: U.S. BLS, Current Employment Statistics.













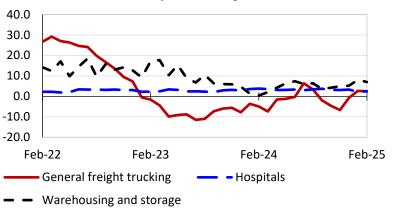
Employer costs per hour worked for wages and selected



Source: U.S. BLS, Employer Costs for Employee Compensation.

<u>Selling prices received by producers</u> for selected industries nationwide, over-the-year change

12-month percent changes in PPI

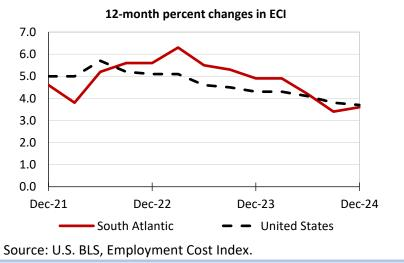


Source: U.S. BLS, Producer Price Index.

Average hourly wages for selected occupations, May 2023

Occupation	Roanoke area	United States	
All occupations	\$26.20	\$31.48	
Accountants and auditors	34.17	43.65	
Firefighters	20.60	29.03	
Security guards	18.63	19.44	
Data entry keyers	16.53	19.29	
Stockers and order fillers	16.49	18.27	
Retail salespersons	15.78	17.64	
Source: U.S. BLS, Occupational Employment and Wage Statistics			

Changes in wages and salaries over-the-year



Mid-Atlantic Information Office • BLSinfoPhiladelphia@bls.gov • https://www.bls.gov/regions/mid-atlantic • 215-597-3282

