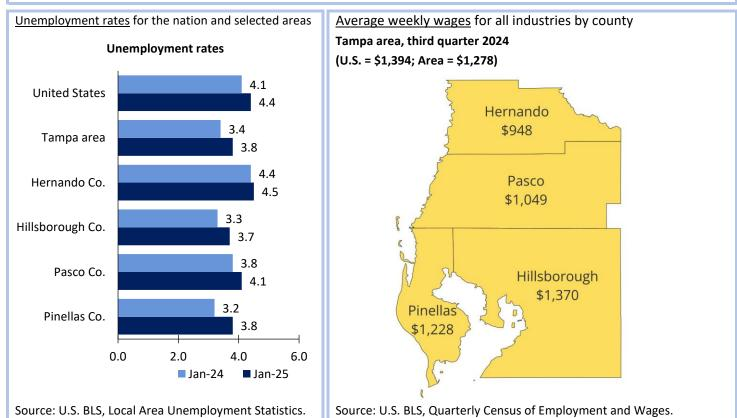
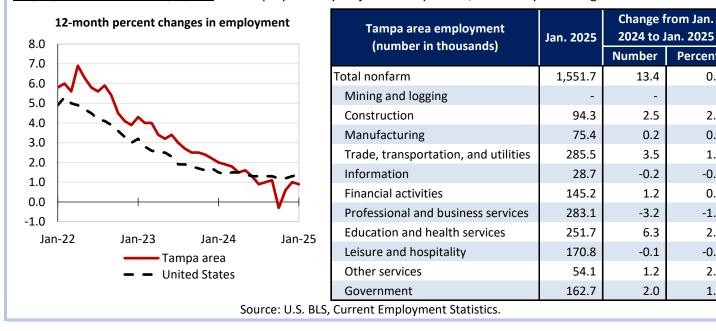
Tampa, FL, Area Economic Summary

Updated March 21, 2025

This summary presents a sampling of economic information for the area; supplemental data are provided for regions and the nation. Subjects include unemployment, employment, wages, prices, spending, and benefits. All data are not seasonally adjusted and some may be subject to revision. Area definitions may differ by subject. For more area summaries and geographic definitions, see https://www.bls.gov/regions/economic-summaries.htm.



Employment on nonfarm payrolls and employment by major industry sector, over-the-year changes





Percent

0.9

2.7

0.3

1.2

-0.7

0.8

-1.1

2.6

-0.1

2.3

1.2

13.4

2.5

0.2

3.5

-0.2

1.2

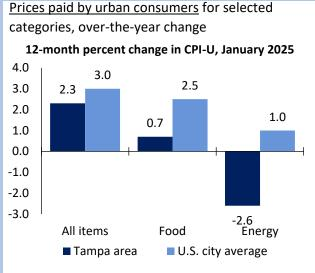
-3.2

6.3

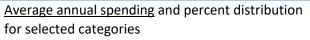
-0.1

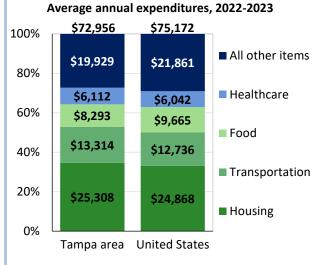
1.2

2.0











Employer costs per hour worked for wages and selected employee benefits by geographic division

Private industry, South United December 2024 Atlantic States Total compensation \$41.19 \$44.67 Wages and salaries 29.51 31.47 **Total benefits** 11.68 13.20 Paid leave 3.07 3.38 Vacation 1.57 1.71 1.84 Supplemental pay 1.68 Insurance 2.73 3.22 **Retirement and savings** 1.27 1.52 Legally required benefits 2.91 3.24 Map of Census Regions and Divisions Source: U.S. BLS, Employer Costs for Employee Compensation.

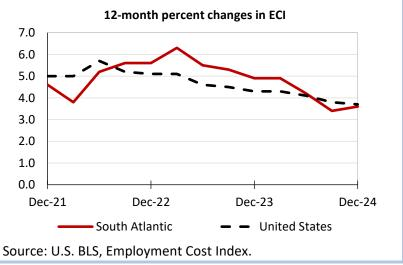
Selling prices received by producers for selected industries nationwide, over-the-year change 12-month percent changes in PPI 40.0 30.0 20.0 10.0 0.0 -10.0 -20.0 Feb-22 Feb-23 Feb-24 Feb-25 General freight trucking Hospitals Offices of lawyers



Average hourly wages for selected occupations, May 2023

Occupation	Tampa area	United States
All occupations	\$29.81	\$31.48
Lawyers	67.21	84.84
Registered nurses	41.38	45.42
Accountants and auditors	40.65	43.65
Construction laborers	19.99	23.69
Landscaping and groundskeeping workers	17.20	19.13
Retail salespersons	17.10	17.64
Source: U.S. BLS, Occupational Employment and Wage Statistics.		

Changes in wages and salaries over-the-year



Southeast Information Office • BLSinfoAtlanta@bls.gov • https://www.bls.gov/regions/southeast • 404-893-4222

